ResultsVault

cricket

cricket.resultsvault.com

Online Cricket Management Systems

ResultsVault is the complete on-line administration and results management service for cricket clubs and associations. Operating since 1999, it has revolutionised the way cricket is managed at grassroots level and has been proven to save significant time and money for cricket organisations. Players and supporters have found ResultsVault has taken the availability, timeliness, and depth of results and statistics to a new level.

ResultsVault contains hundreds of features including:

- Full match scorecard data entry and display
- Complete set of statistical reports including batting, bowling, fielding, partnership reports - all available across multiple seasons
- Automatic ladder calculation
- Individual player performance reports – season and career
- Club fantasy league
- Club champion
- Player and contact list management and a wide range of email and SMS communication tools
- Unlimited number of "logins" to share the administrative load
- Automatic fixture creation with PDF fixture book generator
- Full player registration, match locking, reporting and auditing functionality for association users
- Umpire allocation and performance management
- Player registrations
- Media reports
- Results and statistics can be entered for past seasons in full scorecard or summary format

And many more, please visit http://cricket.resultsvault.com to view a complete list and take a site tour.

Australian Youth Championships - Under 17's
Round 1 - Mon 5 Jan 2004, Tue 6 Jan 2004

South Australia def Queensland

Venue: Henley Oval,Crn Cudmore Terrace & Atkins Street, Henley Beach [ ]
Toss won by: Queensland Batted First: Queensland Umpires: Bill Hendricks, Tony Ward
Result: Queensland LOST FIRST INNINGS (OFFICIAL) **Points:** South Australia: 6.00 Queensland: 0.00

1st INNINGS

			BF	Min	4	6
G Rao	c B Logue b M Gould	50	120	153	6	
T Evans	b D Pearce	24	126	161	1	
T Moffatt	lbw b M Gould	1	12	19		
*A Carey	b D Hutchinson	56	79	130	7	
S Marks	c B Gledhill b D Hutchinson	2	6	8		
R Plant	c B Gledhill b D Clark	9	15	19		
B Morriss	lbw b D Clark	0	4	7		
R Bock	b J Hughes	0	32	39		
J Blackmore	c B Gledhill b J Hughes	4	3	3	1	
W Ryan	not out	23	45	52	4	
C Hughes	not out	5	15	20		
T Pascoe	dnb					
Extras	(18nb,4w,0b,14lb)	36				
Total		**9/210**				
Overs		74				

FOW: 94(G Rao) 96(T Evans) 103(T Moffatt) 112(S Marks) 132(R Plant) 136(B Morriss) 156(R Bock) 160(J Blackmore) 193(A Carey)

Bowling:	O	M	W	R	Nb	Wd
D Clark	19	3	2	48		
J Hughes	20	5	2	62		
M Gould	10	2	2	28		
D Hutchinson	13	4	2	32		
D Pearce	5	1	1	8		
A Boukogiannis	5	1	0	14		
B Logue	1	0	0	4		
G Skennar	1	1	0	0		

			BF	Min	4	6
B Logue	lbw b W Ryan	5	30	46		
D Pearce	c B Morriss b C Hughes	3	8	9		
B Grogan	b S Marks	14	80	89	1	
*+B Gledhill	run out	33	73	67	4	
A Greig	lbw b C Hughes	26	104	107	3	
B Dunk	c W Ryan b J Blackmore	32	59	62	4	
G Skennar	b J Blackmore	35	86	85	5	
A Boukogiannis	c R Plant b R Bock	5	31	29	1	
J Hughes	not out	20	53	62	1	
D Hutchinson	c S Marks b G Rao	5	12	17		
M Gould	c G Rao b T Pascoe	6	17	18		
D Clark	dnb					
Extras	(2nb,2w,1b,3lb)	8				
Total		**192**				
Overs		91.5				

FOW: 4(D Pearce) 11(B Logue) 56(B Grogan) 63(B Gledhill) 108(B Dunk) 124(A Greig) 137(A Boukogiannis) 164(G Skennar) 177(D Hutchinson) 192(M Gould)

Bowling:	O	M	W	R	Nb	Wd
C Hughes	14	5	2	30		
T Pascoe	11.5	5	1	14		
W Ryan	11	2	1	35		
A Carey	10	2	0	37		
S Marks	9	6	1	6		
R Bock	21	5	1	43		
J Blackmore	14	6	2	22		

Full Match Scorecard Display

"Clubs can submit their data, their players stats, their scores from the weekend, their competition ladders, their upcoming fixtures... ...Go and have a look at www.resultsvault.com because that's something that is tying together clubs and associations around the country."
Ian Healy – "The Cricket Show (2005)" Channel 9 Australia

Consider the wide range of benefits:

- ResultsVault is 100% accessible over the Internet using a web browser, no need to install extra software.
- Improved communications with your players, supporters and sponsors.
- Save your valuable time. The huge range of features developed specifically for cricket means less paper work, fewer phone calls to chase people up and no more double handling of information. Clubs and associations using ResultsVault report increased volunteer satisfaction and retention.
- Cost savings. Performing tasks online will lead to reduced costs in printing, postage and phone calls.
- Additional revenue opportunities through running your own Fantasy League or sourcing advertising for your website.
- Remove the dependence on that "one person" to do the work – ResultsVault supports multiple users from any number of locations.
- Match results and statistics instantly available from anywhere in the world via the Internet.
- Increased availability of information will encourage greater participation and spirit within your club or association.

ResultsVault has been designed by people who play the game and who have an intimate understanding of the types of information and supporting administration systems that add value for cricket clubs and associations.

ResultsVault can save your club and association time and money as well as making it easier to promote your club and attract more players, supporters and sponsors.

"Using the ResultsVault system I need only to enter scorecard information and the stats are immediately online for all club members to view. Anybody who has already checked the ResultsVault website will already be aware that the reported stats are well laid out and simple to follow. The costs are very reasonable and the support you will receive from the guys at ResultsVault is exceptional."
Mick Seager - Hectorville CC (South Australia)

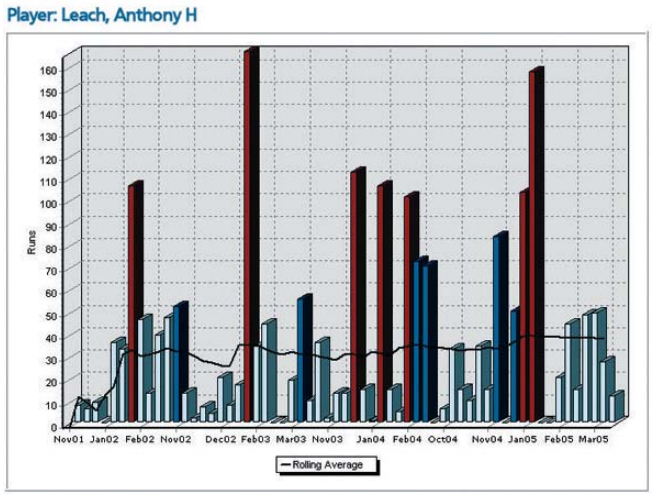

Player's Batting Graph

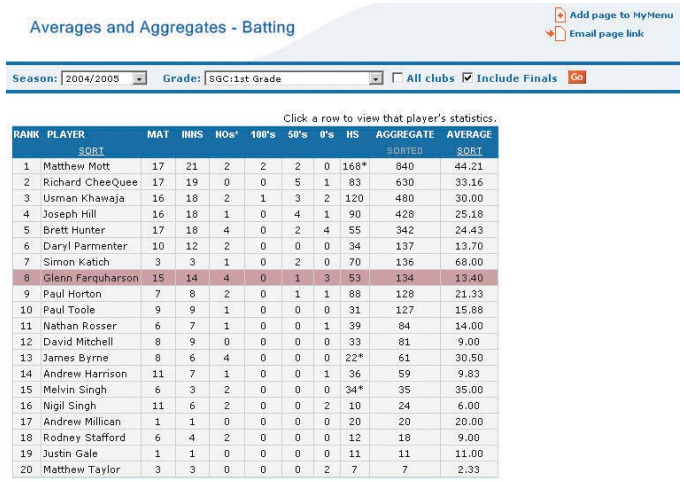

Averages and Aggregates - Batting

Add page to MyMenu
Email page link

Season: 2004/2005 Grade: SGC:1st Grade All clubs Include Finals Go

Click a row to view that player's statistics.

RANK	PLAYER	MAT	INNS	NOs*	100's	50's	0's	HS	AGGREGATE	AVERAGE
	SORT								SORTED	SORT
1	Matthew Mott	17	21	2	2	2	0	168*	840	44.21
2	Richard CheeQuee	17	19	0	0	5	1	83	630	33.16
3	Usman Khawaja	16	18	2	1	3	2	120	480	30.00
4	Joseph Hill	16	18	1	0	4	1	90	428	25.18
5	Brett Hunter	17	18	4	0	2	4	55	342	24.43
6	Daryl Parmenter	10	12	2	0	0	0	34	137	13.70
7	Simon Katich	3	3	1	0	2	0	70	136	68.00
8	Glenn Farquharson	15	14	4	0	1	3	53	134	13.40
9	Paul Horton	7	8	2	0	1	1	88	128	21.33
10	Paul Toole	9	9	1	0	0	0	31	127	15.88
11	Nathan Rosser	6	7	1	0	0	1	39	84	14.00
12	David Mitchell	8	9	0	0	0	0	33	81	9.00
13	James Byrne	8	6	4	0	0	0	22*	61	30.50
14	Andrew Harrison	11	7	1	0	0	1	36	59	9.83
15	Melvin Singh	6	3	2	0	0	0	34*	35	35.00
16	Nigil Singh	11	6	2	0	0	2	10	24	6.00
17	Andrew Millican	1	1	0	0	0	0	20	20	20.00
18	Rodney Stafford	6	4	2	0	0	0	12	18	9.00
19	Justin Gale	1	1	0	0	0	0	11	11	11.00
20	Matthew Taylor	3	3	0	0	0	2	7	7	2.33

Batting Average Report

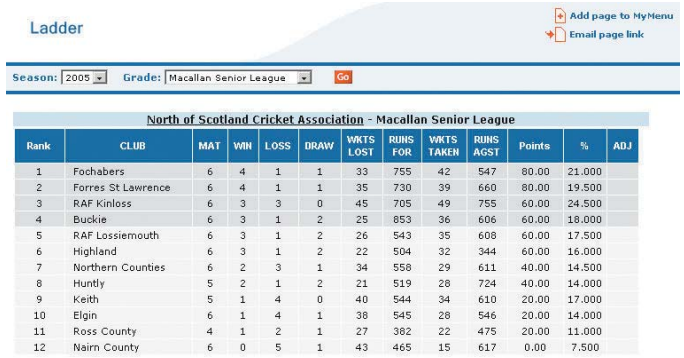

Ladder

Add page to MyMenu
Email page link

Season: 2005 Grade: Macallan Senior League Go

North of Scotland Cricket Association - Macallan Senior League

Rank	CLUB	MAT	WIN	LOSS	DRAW	WKTS LOST	RUNS FOR	WKTS TAKEN	RUNS AGST	Points	%	ADJ
1	Fochabers	6	4	1	1	33	755	42	547	80.00	21.000	
2	Forres St Lawrence	6	4	1	1	35	730	39	660	80.00	19.500	
3	RAF Kinloss	6	3	3	0	45	705	49	755	60.00	24.500	
4	Buckie	6	3	1	2	25	853	36	606	60.00	18.000	
5	RAF Lossiemouth	6	3	1	2	26	543	35	608	60.00	17.500	
6	Highland	6	3	1	2	22	504	32	344	60.00	16.000	
7	Northern Counties	6	2	3	1	34	558	29	611	40.00	14.500	
8	Huntly	5	2	1	2	21	519	28	724	40.00	14.000	
9	Keith	5	1	4	0	40	544	34	610	20.00	17.000	
10	Elgin	6	1	4	1	38	545	28	546	20.00	14.000	
11	Ross County	4	1	2	1	27	382	22	475	20.00	11.000	
12	Nairn County	6	0	5	1	43	465	15	617	0.00	7.500	

Competition Ladder Display

How to make ResultsVault pay for itself

ResultsVault is not only a much more efficient way to run your club or association, saving countless hours in administration, it also reduces costs in:

- Printing/Photocopying – Information is available online at all times so less need to print paper copies of ladders, fixtures and statistics. Fixture books can also be automatically generated as PDF's for wasy downloading.
- Postage/Fax – No more mailing/faxing in match reports and results.
- Telephone – Reduced costs in chasing people up or phoning in scores.

Using ResultsVault can also generate additional revenue, including:

- Fantasy League – Players pick virtual teams from members of their own club who earn points for each run, wicket, catch they take. Clubs can charge an entry fee to raise money.
- Website Advertising – More information online will mean more traffic to your website which in turn makes your site more attractive to advertisers. A CricketVault website option (see www.cricketvault.com) has built in advertising management features to enable easily creation and placement of ads on your site.
- Additional Sponsorship – The generation of media reports in a newspaper friendly format allows the newspapers to save time and money to process this information. Some associations have turned this into sponsorship from the newspapers in recognition of the amount of time saved.

ResultsVault is the leading online cricket statistics and administration system in Australia with over 100,000 players from over 1,000 clubs currently online. Our client list ranges from small one team clubs to major state premier grade cricket association, and national bodies. Around the world ResultsVault is now being used in many countries around the world including: Australia, New Zealand, England, South Africa, USA, Sweden, Scotland, Indonesia and Thailand.

A complete association administration system

ResultsVault is a huge time saver when used across an entire association as most of the administrative processes that are normally required are dramatically streamlined. Association processes available through ResultsVault include:

- Match result management and confirmation
- Ladder calculation
- Player registration
- Player clearance, permits and transfers
- Umpire management and assessments
- Venue reports and assessments
- Player voting
- Club management and communication

With ResultsVault an association administrators role becomes a manager of incoming information rather than that of a collector and collator of information.

Why choose ResultsVault?

- The most comprehensive online cricket administration system available
- Built by people who are actively involved in grass roots sport
- Mature and stable product
- Australia's most widely used online cricket administration system
- Fully integrated solution
- Continuously being enhanced and improved, based on user feedback
- Share the workload with many users
- Can save, not cost your club or association money
- Promote your club or association and attract new players
- Full data ownership, access and security
- Support second to none

INTERESTED?

We offer packages for entire associations, as well as individual clubs in Australia and overseas. Pricing is on a per team per season basis and can work out to be around $AUD2 per player. Visit our website for more information or to arrange an onsite demonstration:

http://cricket.resultsvault.com

or, email us at **sales@resultsvault.com**

ADDRESS

Melbourne Cricket Centre
13 Duerdin Street, Clayton VIC 3168
Ph: 03 9558 6560 Fax: 03 9558 6237